



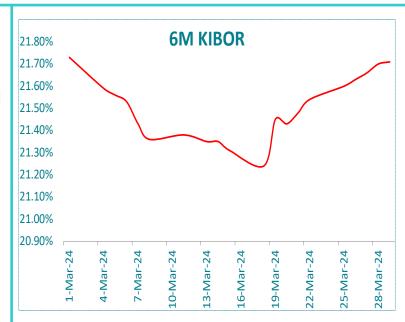


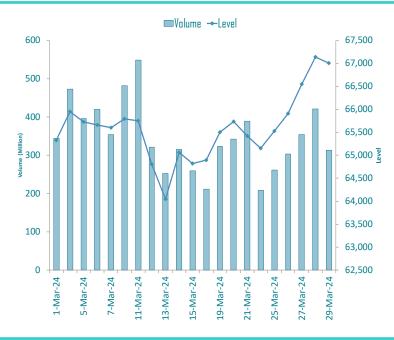
# INVESTMENT: MATTERS

# **Market Review**

#### **Debt Market Review:**

- Benchmark lending rate 6M KIBOR declined by 0.02% to 21.71% over the month. The latest cut-off for the T-Bills auction held stood at 21.66%, 20.39%, 20.90% for 3M, 6M, and 12M, respectively.
- CPI for the month of March 2024 was 20.68% compared to 23.06% for the previous month.





#### **Equity Market Review:**

KSE-100 Index increased by 3.76% over the month to end at 67,005.11 points. Average daily volume fell over the last month to 347mn. Foreign inflow of USD\$15.33mn (net) was recorded during the month.

#### **Currency & Commodity Review:**

- The PKR appreciated against the USD over the month by 0.42%, closing at PKR 277.9 at the interbank.
- Average crude prices increased by 5.18% and 3.77% from the previous month to end at US\$83.2 (WTI) & US\$87.5 (Brent) per barrel, respectively.

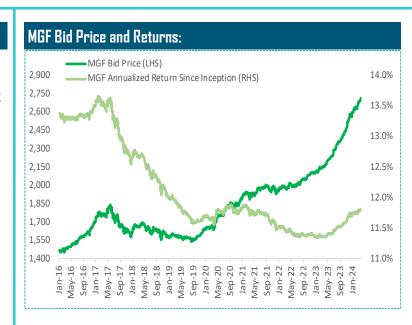
# EFU LIFE ASSURANCE LTD INVESTMENT MATTERS

# Managed Growth Fund (MGF)

# Fund Objective:

MGF aims to provide stable returns with low volatility and medium risk profile.

It holds a diversified asset mix that includes government securities, bank deposits, and corporate debt securities, as well as equities with strong fundamentals, attractive yields, and sustainable growth.



#### **Fund Information:**

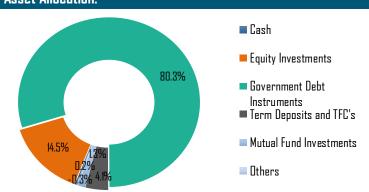
Assets Under Management*	PKR 149.96 Billion
Launch Date	18-Mar-94
Bid Price At Inception	95.00
Bid Price*	2,713.70
Category	Balanced
Pricing Mechanism	Daily (Forward)
Management Fee	1.5% per annum
Expense Ratio CYTD	0.38%
Pricing Days	Monday-Friday
Risk Profile	Medium

\*All returns above are net of charges

*31st March 2024	
Fund Performance:	
Calendar YTD Return	5.05%
One-Year Return	25.68%
Three-year Annualised Return	12.21%
Five-Year Annualised Return	11.33%
Ten-Year Annualised Return	9.14%
Cumulative Return Since Inception	2756.53%
Annualised Return Since Inception	11.80%

# **Asset Allocation:**

A and Lower



	Mar-24	Feb-24
Cash	0.2%	0.2%
Equity	14.5%	14.1%
Government Debt	80.3%	80.3%
Other Debt	4.1%	4.1%
Mutual Funds	1.3%	1.6%
Others	-0.3%	-0.2%
Equity Sector Allocation		
Commercial Banks	32.2%	
Fertilizer	18.4%	
Oil & Gas Exploration Companies	18.2%	
Power Generation & Distribution	11.0%	
Technology & Communication	8.7%	
Others	11.4%	
Credit Quality of Portfolio		
AAA	95.9%	
AA+	1.3%	
AA	0.5%	
AA-	2.1%	

0.2%

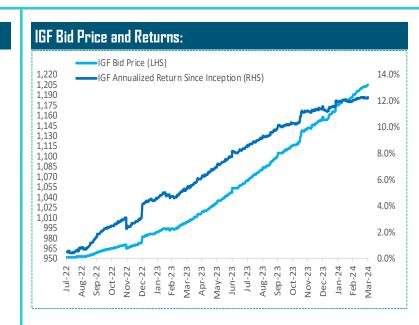
# EFU LIFE ASSURANCE LTD INVESTMENT MATTERS

# Income Growth Fund (IGF)

# Fund Objective:

IGF aims to provide stable returns with low volatility and a low risk profile.

It holds a diversified asset mix that includes government securities and bank deposits.



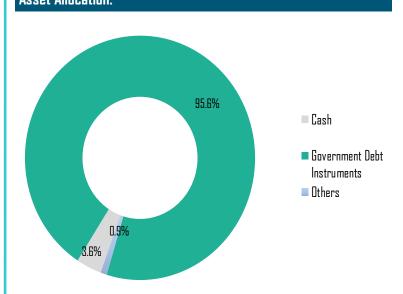
#### **Fund Information:**

Assets Under Management*	PKR 2.03 Billion
Launch Date	11-Mar-22
Bid Price At Inception	950.00
Bid Price*	1,205.48
Category	Income Fund
Pricing Mechanism	Daily (Forward)
Management Fee	1.5% per annum
Expense Ratio CYTD	0.38%
Pricing Days	Monday-Friday
Risk Profile	Low

\*31st March 2024

Fund Performance:	
Calendar YTD Annualised Return	17.34%
One-Year Return	20.07%
Annualised Return Since Inception	12.27%
Weighted average time to maturity (years)	1.50
*All returns above are net of charges	

# **Asset Allocation:**



	Mar-24	Feb-24
Cash	3.6%	4.3%
Government Debt	95.6%	94.4%
Others	0.9%	1.4%
Credit Quality of Portfolio		
AAA	100.0%	

# EFU LIFE ASSURANCE LTD INVESTMENT MATTERS

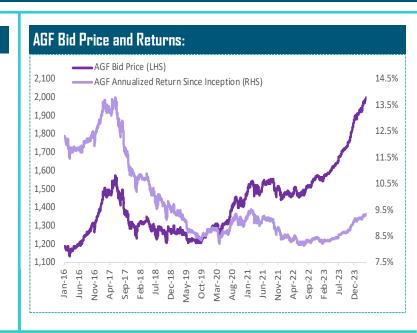
# Aitemad Growth Fund (AGF)

# Fund Objective:

AGF aims to provide reasonable total returns with a medium risk target.

AGF invests in Shariah-compliant

(i) deposits, (ii) Certificates of Investment (COI), (iii) government and corporate sukuk, and (iv) equities.



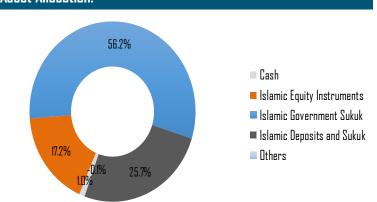
#### Fund Information:

Assets Under Management*	PKR 8.05 Billion
Launch Date	22-Feb-08
Bid Price At Inception	475.00
Bid Price*	2,001.71
Category	Balanced
Pricing Mechanism	Daily (Forward)
Management Fee	1.5% per annum
Expense Ratio CYTD	0.38%
Pricing Days	Monday-Friday
Risk Profile	Medium

#### \*31st March 2024

טוטו ויוטו טוו בטבד	
Fund Performance:	
Calendar YTD Return	5.47%
One-Year Return	25.79%
Three-year Annualised Return	10.13%
Five-Year Annualised Return	9.65%
Ten-Year Annualised Return	8.31%
Cumulative Return Since Inception	321.41%
Annualised Return Since Inception	9.34%
*All returns above are net of charges	

# **Asset Allocation:**



	Mar-24	Feb-24	
Cash	1.0%	1.0%	
Equity	17.2%	17.0%	
Government Debt	56.2%	56.4%	
Other Debt	25.7%	25.9%	
<u>Others</u>	-0.1%	-0.3%	
Equity Se	ctor Allocation		
Oil & Gas Exploration Companies	3	31.6%	
Fertilizer	1	9.6%	
Power Generation & Distribution	1	0.9%	
Commercial Banks	1	0.8%	
Technology & Communication	!	9.4%	
Others	1	7.7%	
Credit Quality of Portfolio			
AAA	7	3.3%	
AA+	8.5%		
AA-	[	6.5%	

11.8%

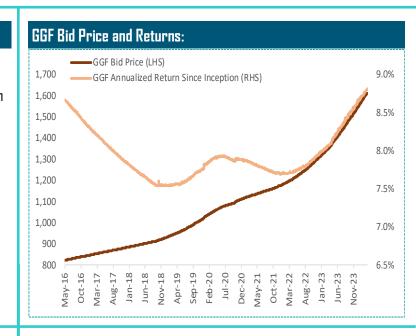
# EFU LIFE ASSURANCE LTD INVESTMENT MATTERS

# Guaranteed Growth Fund (GGF)

# Fund Objective:

GGF is a low-risk fund that offers capital protection along with growth preservation — GGF guarantees that bid price will not fall.

 $\ensuremath{\mathsf{GGF}}$  invests only in short-term government, term deposits, and cash.



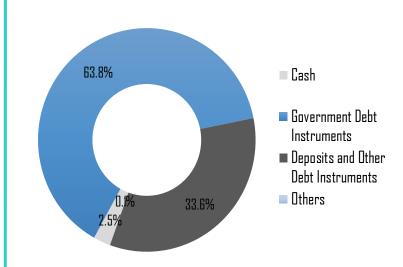
# Fund Information:

Assets Under Management*	PKR 8.42 Billion
Launch Date	07-Oct-09
Bid Price At Inception	475.00
Bid Price*	1,615.64
Category	Money Market Fund
Pricing Mechanism	Daily (Forward)
Management Fee	1.5% per annum
Expense Ratio CYTD	0.38%
Pricing Days	Monday-Friday
Risk Profile	Low

<sup>\*31</sup>st March 2024

Fund Performance:	
Calendar YTD Annualised Return	19.26%
One-Year Return	19.23%
Three-year Annualised Return	12.62%
Five-Year Annualised Return	11.22%
Ten-Year Annualised Return	8.46%
Cumulative Return Since Inception	240.13%
Annualised Return Since Inception	8.82%
Weighted average time to maturity (years)	0.22
*All returns above are net of charges	

#### **Asset Allocation:**



	Mar-24	Feb-24
Cash	2.5%	7.5%
Government Debt	63.8%	58.0%
Other Debt	33.6%	34.5%
Others	0.1%	0.0%
Credit Quality of Portfolio		
AAA	82.5%	
<b>AA+</b>	6.0%	
AA	2.5%	
AA-	9.0%	

# INVESTMENT MATTERS

# **Aggressive Fund (AF)**

# Fund Objective:

 $\ensuremath{\mathsf{AF}}$  aims to provide superior risk-adjusted returns and has a high risk profile.

AF invests in (i) equities (ii) deposits, and (iii) government and corporate debt instruments.



#### **Fund Information:**

PKR 1.15 Billion
04-Apr-17
950.00
1,803.79
Aggressive
Daily (Forward)
1.5% per annum
0.38%
Monday-Friday
High

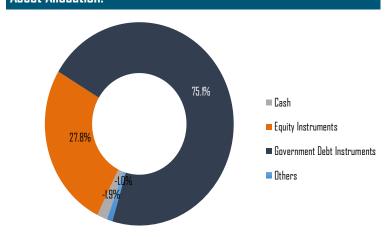
#### \*31st March 2024

Fund Performance:	
Calendar YTD Return	4.80%
One-Year Return	30.06%
Three-year Annualised Return	7.61%
Five-Year Annualised Return	10.73%
Annualised Return Since Inception	9.60%

<sup>\*</sup>All returns above are net of charges

# **Asset Allocation:**

AAA



	Mar-24	Feb-24	
Cash	-1.9%	-0.8%	
Equity	27.8%	26.8%	
Government Debt	75.1%	74.9%	
Others	-1.0%	-1.0%	
Equity Sector Allocation			
Commercial Banks	ŗ	36.5%	
Oil & Gas Exploration Companies		19.7%	
Fertilizer	1	14.0%	
Cement		9.3%	
Power Generation & Distribution		6.7%	
Others	1	13.8%	
Credit Quality of Portfolio			

100.0%